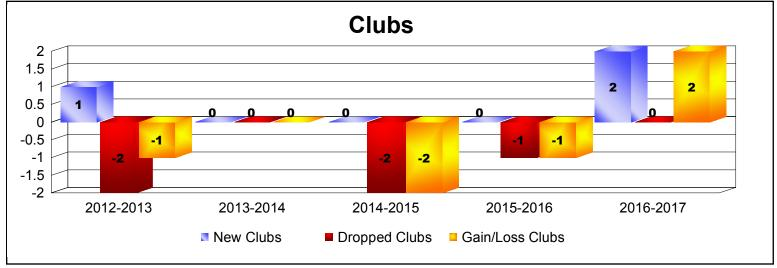
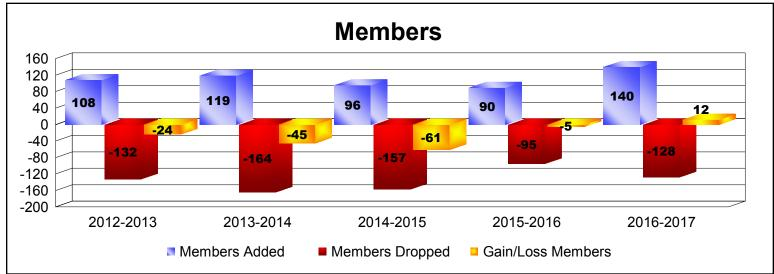
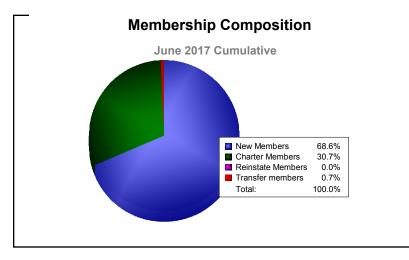
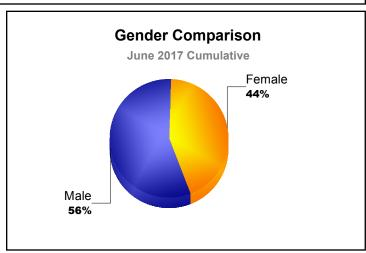
District O 3 As of June 2017 Cumulative

Year	New Clubs	Dropped Clubs	Gain/ Loss Clubs	New Members	Charter Members	Reinstate Members	Transfer Members	Total Member Added	Total Members Dropped	Gain/ Loss Members
2012-2013	1	-2	-1	75	24	3	6	108	-132	-24
2013-2014	0	0	0	102	3	5	9	119	-164	-45
2014-2015	0	-2	-2	82	1	8	5	96	-157	-61
2015-2016	0	-1	-1	82	0	4	4	90	-95	-5
2016-2017	2	0	2	96	43	0	1	140	-128	12
Average	1	-1	0	87	14	4	5	111	-135	-25









MBR0065 Page 1 of 1 7/21/2017 12:53:14PM